

# **INVESTMENT'Z INSIGHT**

**Monthly Investment Update March 2025** 

IN UNIT LINKED INSURANCE POLICIES, THE INVESTMENT RISK IN INVESTMENT PORTFOLIO IS BORNE BY THE POLICYHOLDER.

Index	
EQUITY FUNDS	
Group Blue Chip Fund	
HYBRID FUNDS	
Stable Gain Fund Secure Gain Fund Group Balanced Gain Fund-II	4 
DEBT FUNDS	
Group Debt Fund-II	
LIQUID FUNDS	
Group Liquid Fund-II	

# **Fund Performance Summary**

				Absolute Return			CAGR Return								
Туре	FUND NAMES	SFIN Code	AUM in CR	1 Month	3 Month	6 Month	1 Year	2 Year	3 Year	4 Year	5 Year	7 Year	10 Year	Returns since Inception CAGR	Inception Date
Asset Allocation Fund	Group Asset Allocation Fund	ULGF00926/02/10GRASSALL0C116	57.7	5.26%	-0.70%	-5.06%	7.36%	14.32%	10.07%	11.18%	16.33%	10.01%	9.23%	11.04%	25-Feb-10
	CRISIL Balanced Fund – Aggressive Index			4.61%	0.08%	-4.95%	6.29%	13.44%	9.27%	10.41%	16.87%	11.36%	10.02%		
Cash Fund	Group Liquid Fund II	ULGF02124/06/13GRLIQUFU02116	20.5	0.50%	1.45%	2.99%	6.24%	6.44%	5.96%	5.13%	4.67%	2.39%	3.78%	3.99%	13-Sep-13
	Crisil Liquid Fund Index			0.61%	1.75%	3.53%	7.26%	7.27%	<b>6.79</b> %	6.01%	5.62%	6.01%	6.40%		
Debt Fund	Group Debt Fund	ULGF00426/03/08GRDEBTFUND116	65.2	1.90%	2.60%	3.71%	8.79%	8.56%	6.75%	6.32%	6.22%	6.60%	6.90%	8.20%	26-Mar-08
Debt Fund	Group Debt Fund II	ULGF01924/06/13GRDEBTFU02116	968.9	1.80%	2.66%	3.73%	8.84%	8.64%	6.80%	6.34%	6.19%	6.68%	6.92%	7.66%	13-Sep-13
Debt Fund	Group Debt Fund III	ULGF02202/03/15GRDEBTFU03116	116.1	1.91%	2.55%	3.62%	8.65%	8.43%	6.67%	6.23%	6.17%	6.42%	-	6.31%	29-Sep-16
	Crisil Composite Bond Fund Index			1.62%	<b>2.51%</b>	3.88%	8.79%	8.51%	<b>6.92</b> %	6.30%	6.58%	7.44%	7.64%		
Equity Fund	Group Equity Fund	ULGF01018/04/11GREQTYFUND116	50.9	5.63%	-1.87%	-9.74%	4.57%	15.83%	10.71%	12.38%	20.84%	11.67%	10.89%	12.72%	21-Jun-11
Equity Fund	Group Blue Chip Fund	ULGF01118/04/11GRBLUECHIP116	3.3	5.98%	-1.82%	-9.73%	3.51%	17.54%	12.58%	14.02%	23.00%	14.13%	11.46%	11.81%	21-Jun-11
	Nifty 50 Index			6.30%	-0.53%	-8.88%	5.34%	16.37%	10.42%	12.48%	22.28%	12.80%	<b>10.72</b> %		
Hybrid Fund	Group Balanced Gain Fund II	ULGF02402/03/15GRBALCGA02116	1.8	1.49%	-0.67%	-2.39%	7.56%	11.78%	9.46%	9.32%	-	-	-	10.13%	25-Apr-17
	CRISIL Balanced Fund – Aggressive Index			4.61%	0.08%	-4.95%	<b>6.29</b> %	13.44%	<b>9.27</b> %	10.41%	-	-	-		
Index Fund	Group Equity Index Fund	ULGF00822/02/10GREQTYINDX116	34.1	6.08%	-1.83%	-10.42%	4.35%	16.67%	11.41%	12.89%	21.77%	13.13%	10.62%	10.26%	19-Feb-10
	Nifty 50 Index			6.30%	-0.53%	-8.88%	5.34%	16.37%	10.42%	12.48%	22.28%	12.80%	10.72%		
Hybrid Fund	Secure Gain Fund	ULGF00215/10/04SECUREFUND116	2,937.9	2.82%	1.49%	0.75%	8.42%	9.60%	7.32%	7.17%	8.50%	7.85%	7.90%	9.02%	15-0ct-04
Hybrid Fund	Stable Gain Fund	ULGF00115/09/04STABLEFUND116	494.0	3.35%	0.73%	-1.09%	8.24%	10.23%	7.77%	7.97%	10.07%	8.30%	8.27%	9.76%	31-0ct-04
Hybrid Fund	Group Growth Fund II	ULGF01311/05/11GRGR0WFU02116	0.01	-0.10%	-0.29%	600.34%	619.20%	175.22%	98.85%	68.58%	53.10%	38.33%	27.72%	22.30%	1-Aug-11
	Benchmark			-	-		-	-	-		-	-	-		

# **Group Equity Index Fund**

#### **Fund Objective**

To provide capital appreciation through investment in equities forming part of NSE NIFTY.

#### **Portfolio Allocation**

	Stated (%)	Actual (%)
Govt. and Govt. approved Securities	0 - 20	-
Corporate bonds rated AA or above by Crisil	0 - 40	-
Money market and other liquid assets	0 - 40	-
Infrastructure sector as defined by the IRDA	0 - 20	1.44
Listed equities	0 - 100	98.92
Net Current Assets*		-0.36
Total		100.00

"Net current asset represents net of receivables and payables for investments held.

# Portfolio

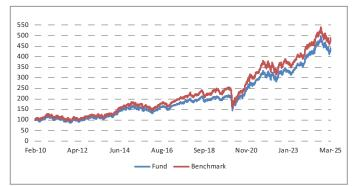
Company/Issuer	Exposure (%)
Equity	98.92%
ICICI Bank Ltd	9.25%
Reliance Industries Ltd	9.00%
HDFC Bank Ltd	8.49%
Infosys Ltd	5.68%
Bharti Airtel Ltd	4.84%
Larsen & Toubro Ltd	4.28%
ITC Ltd	3.91%
Tata Consultancy Services Ltd	3.69%
Axis Bank Ltd	3.08%
Kotak Mahindra Bank Ltd	3.07%
Others	43.63%
Money Market, Deposits & Other	1.08%
Total	100.00%

Description	
SFIN Number	ULGF00822/02/10GREQTYINDX116
Launch Date	19-Feb-10
Face Value	10
Risk Profile	High
Benchmark	Nifty 50 Index
Fund Manager Name	Abhay Moghe
Number of funds managed by fund manager:	
Equity	16
Debt	-
Hybrid	11
NAV as on 31-March-2025	43.7876
AUM (Rs. Cr)*	34.11
Equity (Rs. Cr)	33.75
Debt (Rs. Cr)	0.49
Net current asset (Rs. Cr)	-0.12

\*AUM is excluding the last day unitisation.

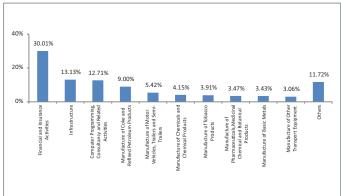
#### Growth of Rs. 100

Fund Details





# **Top 10 Sectors**



Note : 'Financial & insurance activities' sector includes exposure to 'Fixed Deposits' & 'Certificate of Deposits'.

#### Performance

ononnanoo										
Period	1 Month	6 Months	1 Year	2 Years	3 Years	4 Years	5 Years	7 Years	10 Years	Inception
Fund	6.08%	-10.42%	4.35%	16.67%	11.41%	12.89%	21.77%	13.13%	10.62%	10.26%
Benchmark	6.30%	-8.88%	5.34%	16.37%	10.42%	12.48%	22.28%	12.80%	10.72%	11.01%

# **Group Blue Chip Fund**

### **Fund Objective**

To provide capital appreciation through investment in equities.

#### **Portfolio Allocation**

Stated (%)	Actual (%)
60 - 100	93.44
0 - 40	6.14
	0.42
	100.00
	60 - 100

"Net current asset represents net of receivables and payables for investments held.
"\*The exposure to money market instruments may be increased to 100%, keeping in view market conditions, market opportunities, and political, economic and other factors, depending on the perception of the Investment Manager.

# Portfolio

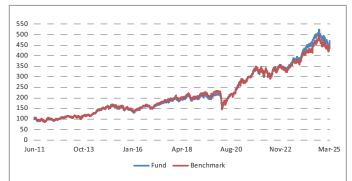
Company/Issuer	Exposure (%)
Equity	93.44%
HDFC Bank Ltd	9.00%
Reliance Industries Ltd	8.37%
ICICI Bank Ltd	7.04%
Infosys Ltd	5.42%
Bharti Airtel Ltd	4.51%
Larsen & Toubro Ltd	3.98%
ITC Ltd	3.64%
Tata Consultancy Services Ltd	3.52%
Axis Bank Ltd	2.93%
Kotak Mahindra Bank Ltd	2.92%
Others	42.09%
Money Market, Deposits & Other	6.56%
Total	100.00%

# **Fund Details**

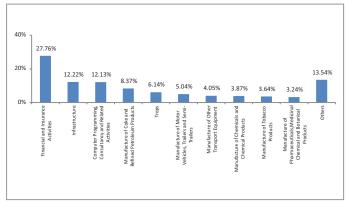
Description	
SFIN Number	ULGF01118/04/11GRBLUECHIP116
Launch Date	21-Jun-11
Face Value	10
Risk Profile	High
Benchmark	Nifty 50 Index
Fund Manager Name	Abhay Moghe
Number of funds managed by fund manager:	
Equity	16
Debt	-
Hybrid	11
NAV as on 31-March-2025	46.6244
AUM (Rs. Cr)*	3.25
Equity (Rs. Cr)	3.04
Debt (Rs. Cr)	0.20
Net current asset (Rs. Cr)	0.01

\*AUM is excluding the last day unitisation.

### Growth of Rs. 100



# **Top 10 Sectors**



Note : 'Financial & insurance activities' sector includes exposure to 'Fixed Deposits' & 'Certificate of Deposits'.

#### Performance

**Asset Class** 

6.14%

0.42%

Equity Treps Net Receivables

93.44%

Period	1 Month	6 Months	1 Year	2 Years	3 Years	4 Years	5 Years	7 Years	10 Years	Inception
Fund	5.98%	-9.73%	3.51%	17.54%	12.58%	14.02%	23.00%	14.13%	11.46%	11.81%
Benchmark	6.30%	-8.88%	5.34%	16.37%	10.42%	12.48%	22.28%	12.80%	10.72%	11.45%

Returns less than or equal to 1 year are absolute. Returns greater than 1 year are compounded annualised growth rate (CAGR), Past performance is not indicative of future performance

100.00%

**Rating Profile** 

AAA and Equivalent

# **Group Equity Fund**

# **Fund Objective**

To provide capital appreciation through investment in equity shares.

# **Portfolio Allocation**

Stated (%)	Actual (%)
60 - 100	95.77
0 - 40	3.81
	0.41
	100.00
	60 - 100

les and payables for investments held

# **Portfolio**

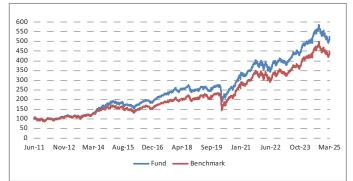
Company/Issuer	Exposure (%)
Equity	95.77%
ICICI Bank Ltd	9.11%
HDFC Bank Ltd	7.67%
Reliance Industries Ltd	7.29%
Bharti Airtel Ltd	5.61%
Infosys Ltd	5.37%
Tata Consultancy Services Ltd	4.60%
ITC Ltd	4.40%
Larsen & Toubro Ltd	4.34%
Mahindra & Mahindra Ltd	2.66%
UTI Mutual Fund - UTI Bank Exchange Traded Fund	2.65%
Others	42.10%
Money Market, Deposits & Other	4.23%
Total	100.00%

# **Fund Details**

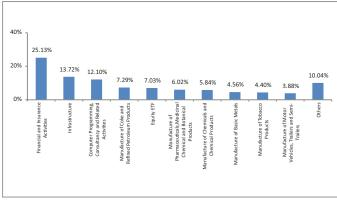
Description	
SFIN Number	ULGF01018/04/11GREQTYFUND116
Launch Date	21-Jun-11
Face Value	10
Risk Profile	Very High
Benchmark	Nifty 50 Index
Fund Manager Name	Paresh Jain
Number of funds managed by fund manager:	
Equity	10
Debt	-
Hybrid	-
NAV as on 31-March-2025	52.1298
AUM (Rs. Cr)*	50.85
Equity (Rs. Cr)	48.70
Debt (Rs. Cr)	1.94
Net current asset (Rs. Cr)	0.21

\*AUM is excluding the last day unitisation.

# Growth of Rs. 100







Note : 'Financial & insurance activities' sector includes exposure to 'Fixed Deposits' & 'Certificate of Deposits'.

#### Performance

Asset Class

3.81%

0.41%

Equity Treps Net Receivables

95.77%

Period	1 Month	6 Months	1 Year	2 Years	3 Years	4 Years	5 Years	7 Years	10 Years	Inception
Fund	5.63%	-9.74%	4.57%	15.83%	10.71%	12.38%	20.84%	11.67%	10.89%	12.72%
Benchmark	6.30%	-8.88%	5.34%	16.37%	10.42%	12.48%	22.28%	12.80%	10.72%	11.45%

Returns less than or equal to 1 year are absolute. Returns greater than 1 year are compounded annualised growth rate (CAGR), Past performance is not indicative of future performance

100.00%

**Rating Profile** 

AAA and Equivalent

# **Group Asset Allocation Fund**

#### **Fund Objective**

To realize a level of total income, including current income and capital appreciation, which is consistent with reasonable investment risk. The investment strategy will involve a flexible policy for allocating assets among equities, bonds and cash. The fund strategy will be to adjust the mix between these asset classes to capitalize on the changing financial markets and economic conditions.

#### **Portfolio Allocation**

	Stated (%)	Actual (%)
Govt. and Govt. approved Securities	0 - 50	20.03
Corporate bonds	0 - 50	3.07
Money market and other liquid assets	0 - 40	0.99
Infrastructure sector as defined by the IRDA	0 - 40	3.43
Listed equities	0 - 100	72.36
Net Current Assets*		0.12
Total		100.00

"Net current asset represents net of receivables and payables for investments held.

#### Portfolio

Company/Issuer	Exposure (%)
Equity	72.36%
HDFC Bank Ltd	9.29%
ICICI Bank Ltd	7.33%
Reliance Industries Ltd	4.97%
Infosys Ltd	4.81%
Bharti Airtel Ltd	3.66%
Mahindra & Mahindra Ltd	3.59%
Axis Bank Ltd	3.53%
Larsen & Toubro Ltd	3.03%
State Bank of India	2.75%
Kotak Mahindra Bank Ltd	2.47%
Others	26.92%
Corporate Bond	4.06%
7.68% NABARD NCD Series 24F (U)(MD 30/04/2029)	1.76%
7.29% National Housing Bank NCD (U) (MD 04/07/2031)	1.31%
10.63% IOT NCD Series IV-STRIP-6 (S) (MD 20/09/2028)	0.99%
Sovereign	20.03%
7.34% GOI (MD 22/04/2064)	10.50%
7.70% Karnataka SDL (MD 08/11/2033)	1.82%
7.11% Maharastra SDL (MD 25/09/2036)	1.75%
7.25% GOI (MD 12/06/2063)	1.26%
7.09% GOI (MD 05/08/2054)	1.15%
7.32% GOI (MD 13/11/2030)	1.08%
6.79% GOI (MD 30/12/2031)	0.79%
7.13% Maharashtra SDL (MD 05/02/2037)	0.62%
7.08% Karnataka SDL (MD 16/10/2034)	0.53%
7.02% GOI (MD 18/06/2031)	0.27%
Others	0.26%
Money Market, Deposits & Other	3.55%
Total	100.00%

# **Fund Details**

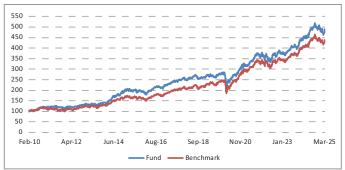
Description						
SFIN Number	ULGF00926/02/10GRASSALLOC116					
Launch Date	25-Feb-10					
Face Value	10					
Risk Profile	High					
Benchmark	CRISIL Balance	ed Fund – Aggressive Index				
Fund Manager Name	Abhay Moghe, Lakshman Chettiar					
Number of funds managed by fund manager:	Abhay Moghe	Lakshman Chettiar				
Equity	16	-				
Debt	-	10				
Hybrid	11	12				
NAV as on 31-March-2025	48.6279					
AUM (Rs. Cr)*	57.70					
Equity (Rs. Cr)	41.75					
Debt (Rs. Cr)	15.88					
Net current asset (Rs. Cr)	0.07					

\*AUM is excluding the last day unitisation.

#### **Quantitative Indicators**

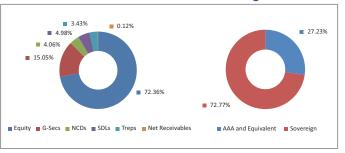
Modified Duration in Years	8.19
Average Maturity in Years	20.90
Yield to Maturity in %	6.89

#### Growth of Rs. 100

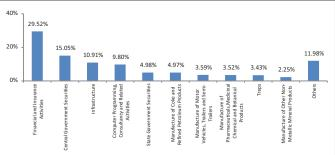


**Asset Class** 

**Rating Profile** 



#### Top 10 Sectors



#### Note : 'Financial & insurance activities' sector includes exposure to 'Fixed Deposits' & 'Certificate of Deposits'.

# Performance

ononnanoo										
Period	1 Month	6 Months	1 Year	2 Years	3 Years	4 Years	5 Years	7 Years	10 Years	Inception
Fund	5.26%	-5.06%	7.36%	14.32%	10.07%	11.18%	16.33%	10.01%	9.23%	11.04%
Benchmark	4.61%	-4.95%	6.29%	13.44%	9.27%	10.41%	16.87%	11.36%	10.02%	10.24%

# **Stable Gain Fund**

#### **Fund Objective**

To provide moderate risk with moderate returns.

# **Portfolio Allocation**

Stated (%)	Actual (%)
65 - 100	30.59
0 - 35	69.41
	100.00
	65 - 100

"Net current asset represents net of receivables and payables for investments held

### Portfolio

Company/Issuer	Exposure (%)
Equity	30.59%
Reliance Industries Ltd	3.09%
HDFC Bank Ltd	2.84%
ICICI Bank Ltd	2.68%
Infosys Ltd	1.81%
Tata Consultancy Services Ltd	1.20%
Mahindra & Mahindra Ltd	1.14%
Kotak Mahindra Bank Ltd	1.10%
ITC Ltd	1.08%
Axis Bank Ltd	0.94%
Larsen & Toubro Ltd	0.93%
Others	13.79%
Corporate Bond	30.39%
7.34% SIDBI NCD Series III (U) (MD 26/02/2029)	5.09%
7.29% National Housing Bank NCD (U) (MD 04/07/2031)	4.07%
7.55% IRFC Ltd NCD (S) (MD 06/11/2029)	3.08%
7.68% NABARD NCD Series 24F (U)(MD 30/04/2029)	2.06%
7.35% National Housing Bank NCD (U) (MD 02/01/2032)	2.05%
8.55% HDFC Bank Ltd NCD (S) (MD 27/03/2029)	1.69%
7.66% LIC Housing Finance Ltd. Tr. 451 (S) (MD 11/12/2029)	1.65%
7.64% NABARD NCD Series 25B (U)(MD 06/12/2029)	1.65%
7.67% LIC Housing Finance Ltd NCD (S(MD 15/04/2033)P(150526)	1.46%
7.20% Larsen & Toubro Ltd. NCD (U) (MD 22/01/2035)	1.22%
Others	6.38%
Sovereign	31.05%
7.34% GOI (MD 22/04/2064)	11.17%
6.79% GOI (MD 30/12/2031)	7.40%
7.11% Maharastra SDL (MD 25/09/2036)	2.05%
7.08% Karnataka SDL (MD 16/10/2034)	1.84%
7.13% Maharashtra SDL (MD 05/02/2037)	1.64%
7.62% TAMILNADU SDL (MD 04/01/2033)	1.06%
7.32% GOI (MD 13/11/2030)	0.97%
7.12% Maharastra SDL (MD 05/02/2036)	0.92%
7.78% TELANGANA SDL (MD 23/03/2034)	0.85%
7.60% Karnataka SDL (MD 04/01/2033)	0.84%
Others	2.31%
Money Market, Deposits & Other	7.96%
Total	100.00%

# **Fund Details**

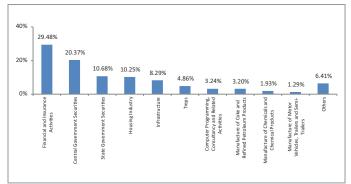
Description		
SEIN Number	ULGE00115/0	9/04STABLEFUND116
Launch Date	31-Oct-04	
Face Value	10	
Risk Profile	Moderate	
Benchmark	-	
Fund Manager Name	Sujit Jain, Lal	kshman Chettiar
Number of funds managed by fund manager:	Sujit Jain	Lakshman Chettiar
Equity	1	-
Debt	-	10
Hybrid	2	12
NAV as on 31-March-2025	67.0201	
AUM (Rs. Cr)*	493.97	
Equity (Rs. Cr)	151.11	
Debt (Rs. Cr)	351.23	
Net current asset (Rs. Cr)	-8.37	
*ALIM is excluding the last day unitisation	1	

\*AUM is excluding the last day unitisation.

#### **Quantitative Indicators**

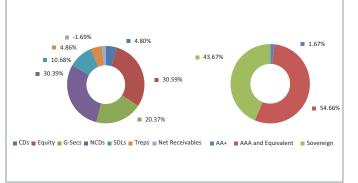
Modified Duration in Years	5.50	
Average Maturity in Years	10.66	
Yield to Maturity in %	6.99	

# **Top 10 Sectors**



**Asset Class** 

**Rating Profile** 



#### Performance

i chiormanoc										
Period	1 Month	6 Months	1 Year	2 Years	3 Years	4 Years	5 Years	7 Years	10 Years	Inception
Fund	3.35%	-1.09%	8.24%	10.23%	7.77%	7.97%	10.07%	8.30%	8.27%	9.76%
Benchmark	-	-	-	-	-	-	-	-	-	-

# **Secure Gain Fund**

# **Fund Objective**

To provide very low principal risk with stable returns.

# **Portfolio Allocation**

Stated (%)	Actual (%)
80 - 100	18.54
0 - 20	81.46
	100.00
	80 - 100

"Net current asset represents net of receivables and payables for investments held.

# Portfolio

Company/Issuer	Exposure (%)
Equity	18.54%
Reliance Industries Ltd	1.86%
HDFC Bank Ltd	1.70%
ICICI Bank Ltd	1.62%
Infosys Ltd	1.11%
Tata Consultancy Services Ltd	0.82%
Mahindra & Mahindra Ltd	0.68%
ITC Ltd	0.66%
Kotak Mahindra Bank Ltd	0.66%
Larsen & Toubro Ltd	0.57%
Axis Bank Ltd	0.56%
Others	8.31%
Corporate Bond	37.26%
7.55% IRFC Ltd NCD (S) (MD 06/11/2029)	2.93%
7.64% NABARD NCD Series 25B (U)(MD 06/12/2029)	2.74%
7.75% LIC Housing Finance Ltd NCD Tr.444 (S)(MD 23/08/2029)	2.60%
8.55% HDFC Bank Ltd NCD (S) (MD 27/03/2029)	2.56%
7.49% SIDBI NCD SERIES VIII(U) (MD 11/06/2029)	2.51%
7.29% National Housing Bank NCD (U) (MD 04/07/2031)	2.41%
7.66% LIC Housing Finance Ltd. Tr. 451 (S) (MD 11/12/2029)	1.98%
7.35% EXIM Bank NCD (U) Series AA02 (MD 27/07/2028)	1.86%
7.53% NABARD NCD Series 25E-R1 (U)(MD 24/03/2028)	1.82%
7.68% NABARD NCD Series 24F (U)(MD 30/04/2029)	1.45%
Others	14.40%
Sovereign	39.79%
7.34% GOI (MD 22/04/2064)	11.76%
6.79% GOI (MD 30/12/2031)	5.27%
7.09% GOI (MD 05/08/2054)	2.98%
7.02% GOI (MD 18/06/2031)	2.36%
7.02% Gujarat SDL (MD 26/03/2033)	2.33%
6.75% GOI (MD 23/12/2029)	2.18%
7.13% Maharashtra SDL (MD 05/02/2037)	1.81%
7.13% Karnataka SDL (MD 23/02/2038)	1.73%
7.11% Maharastra SDL (MD 25/09/2036)	1.69%
7.12% Maharastra SDL (MD 05/02/2036)	1.50%
Others	6.18%
Money Market, Deposits & Other	4.41%
Total	100.00%

# **Fund Details**

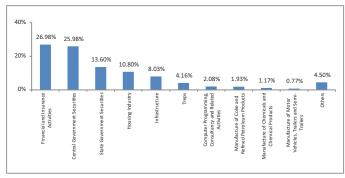
Description					
SFIN Number	ULGF00215/10/04SECUREFUND116				
Launch Date	15-Oct-04				
Face Value	10				
Risk Profile	Moderate				
Benchmark	-				
Fund Manager Name	Sujit Jain, Laks	hman Chettiar			
Number of funds managed by fund manager:	Sujit Jain	Lakshman Chettiar			
Equity	1	-			
Debt	-	10			
Hybrid	2	12			
NAV as on 31-March-2025	58.5505				
AUM (Rs. Cr)*	2937.92				
Equity (Rs. Cr)	544.81				
Debt (Rs. Cr)	2404.74				
Net current asset (Rs. Cr)	-11.63				

\*AUM is excluding the last day unitisation.

# **Quantitative Indicators**

Modified Duration in Years	5.90
Average Maturity in Years	11.42
Yield to Maturity in %	6.99

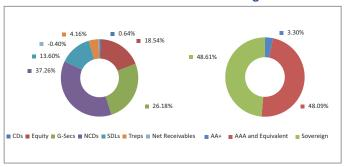
# **Top 10 Sectors**



Note : 'Financial & insurance activities' sector includes exposure to 'Fixed Deposits' & 'Certificate of Deposits'.

Asset Class

#### **Rating Profile**



#### Performance

Period	1 Month	6 Months	1 Year	2 Years	3 Years	4 Years	5 Years	7 Years	10 Years	Inception
Fund	2.82%	0.75%	8.42%	9.60%	7.32%	7.17%	8.50%	7.85%	7.90%	9.02%
Benchmark	-	-	-	-	-	-	-	-	-	-

# **Group Balanced Gain Fund-II**

# **Fund Objective**

To provide capital appreciation, subject to minimum guaranteed unit price at fund closure. The fund strategy would be to achieve potential upside by investing adequately in debt securities, equities, mutual funds and highly rated debentures.

# **Portfolio Allocation**

	Stated (%)	Actual (%)
Equity	0 - 80	43.92
Debt and Debt related securities,Money Market instrument/Mutual Funds	20 - 80	42.40
Money market instruments, Cash, Mutual funds	0 - 40	12.02
Net Current Assets <sup>#</sup>		1.66
Total		100.00

"Net current asset represents net of receivables and payables for investments held.

# Portfolio

Company/Issuer	Exposure (%)
Equity	43.92%
Bharti Airtel Ltd	8.05%
Dr Reddys Laboratories Ltd	7.81%
HDFC Bank Ltd	7.69%
Infosys Ltd	6.14%
Maruti Suzuki India Ltd	5.73%
Tata Consultancy Services Ltd	4.93%
Hero MotoCorp Ltd	3.56%
Sovereign	42.40%
7.17% GOI (MD 08/01/2028)	42.40%
Money Market, Deposits & Other	13.68%
Total	100.00%

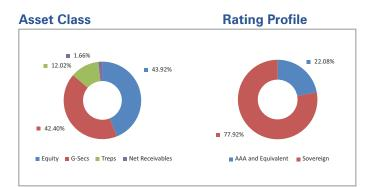
# **Fund Details**

Description					
SFIN Number	ULGF02402/03/15GRBALCGA02116				
Launch Date	25-Apr-17				
Face Value	10				
Risk Profile	High				
Benchmark	CRISIL Balanced Fund – Aggressive Inde				
Fund Manager Name	Abhay Moghe, Lakshman Chettiar				
Number of funds managed by fund manager:	Abhay Moghe	Lakshman Chettiar			
Equity	16	-			
Debt	-	10			
Hybrid	11	12			
NAV as on 31-March-2025	15.9314				
AUM (Rs. Cr)*	1.83				
Equity (Rs. Cr)	0.80				
Debt (Rs. Cr)	1.00				
Net current asset (Rs. Cr)	0.03				

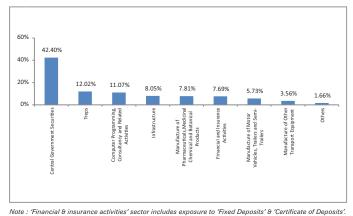
\*AUM is excluding the last day unitisation.

#### **Quantitative Indicators**

Modified Duration in Years	1.91
Average Maturity in Years	2.16
Yield to Maturity in %	6.43



#### **Top 10 Sectors**



#### Performance

i chiormanoc										
Period	1 Month	6 Months	1 Year	2 Years	3 Years	4 Years	5 Years	7 Years	10 Years	Inception
Fund	1.49%	-2.39%	7.56%	11.78%	9.46%	9.32%	-	-	-	10.13%
Benchmark	4.61%	-4.95%	6.29%	13.44%	9.27%	10.41%	-	-	-	14.77%

\*\* During the period of Feb 2018 - May 2020 scheme AUM was Nil. Return is from 04th June'2020

# **Group Growth Fund- II**

# **Fund Objective**

The investment objective of the fund is to provide minimum unit price growth @ 7.35% p.a. compounded annually at the fund closure date by investing in a suitable mix of assets.

#### **Portfolio Allocation**

	Stated (%)	Actual (%)
Debt and debt related securities, Cash, Fixed Deposits, Money market instruments, Mutual funds	0 - 100	-
Equity and equity related instruments	0 - 50	-
Net Current Assets <sup>#</sup>		100.00
Total		100.00

\*Net current asset represents net of receivables and payables for investments held.

#### **Portfolio**

Company/Issuer	Exposure (%)
Money Market, Deposits & Other	100.00%
Total	100.00%

# **Fund Details**

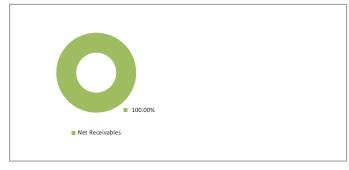
ULGF01311/0	5/11GRGROWFU02116
01-Aug-11	
10	
Low	
-	
Abhay Mogh	e, Lakshman Chettiar
Abhay Moghe	Lakshman Chettiar
16	-
-	10
11	12
156.9120	
0.01	
-	
-	
0.01	
	01-Aug-11 10 Low - Abhay Moghe 16 - 11 156.9120 0.01 - -

\*AUM is excluding the last day unitisation.

#### **Quantitative Indicators**

Modified Duration in Years	-
Average Maturity in Years	-
Yield to Maturity in %	-

# **Asset Class**



#### Performance

Period	1 Month	6 Months	1 Year	2 Years	3 Years	4 Years	5 Years	7 Years	10 Years	Inception
Fund	-0.10%	600.34%	619.20%	175.22%	98.85%	68.58%	53.10%	38.33%	27.72%	22.30%
Benchmark	-	-	-	-	-	-	-	-	-	-

In Group Growth Fund II there was 99.99% redemption in the month of Dec' 24. Returns less than or equal to 1 year are absolute. Returns greater than 1 year are compounded annualised growth rate (CAGR), Past performance is not indicative of future performance

# **Group Debt Fund**

# **Fund Objective**

To provide stable returns through investment in various fixed income securities.

#### **Portfolio Allocation**

	Stated (%)	Actual (%)
Govt. and Govt. approved Securities	0 - 100	62.68
Corporate bonds	0 - 100	29.46
Money market and other liquid assets	0 - 40	9.94
Listed equities - NIL		-
Net Current Assets <sup>#</sup>		-2.08
Total		100.00

"Net current asset represents net of receivables and payables for investments held.

#### Portfolio

Performance

Company/Issuer	Exposure (%)
Corporate Bond	29.46%
7.80% HDFC Bank LTD (U) Series US-002 (MD 03/05/2033)	7.18%
7.35% EXIM Bank NCD (U) Series AA02 (MD 27/07/2028)	6.46%
7.29% National Housing Bank NCD (U) (MD 04/07/2031)	4.63%
7.49% SIDBI NCD SERIES VIII(U) (MD 11/06/2029)	3.88%
7.83% SIDBI NCD (MD 24/11/2028)	1.56%
7.40% NABARD NCD Series 25D (U)(MD 29/04/2030)	1.55%
7.75% SIDBI NCD Series VII (U) (MD 10/06/2027)	1.55%
8.05% HDFC Bank LTD (S) Series W-003 (MD 22/10/2029)	0.79%
7.29% HUDCO Bond NCD Series E 2024 (U)(MD 12/02/2035)	0.78%
8.75% Bajaj Finance Ltd. NCD (U)(MD 14/08/2026)	0.62%
Others	0.47%
Sovereign	62.68%
6.75% GOI (MD 23/12/2029)	20.34%
7.34% GOI (MD 22/04/2064)	19.83%
6.79% GOI (MD 30/12/2031)	6.23%
7.11% Maharastra SDL (MD 25/09/2036)	4.66%
7.13% Maharashtra SDL (MD 05/02/2037)	3.11%
7.02% GOI (MD 18/06/2031)	2.13%
7.12% Maharastra SDL (MD 05/02/2036)	1.56%
7.10% Maharashtra SDL (MD 04/08/2036)	1.55%
7.78% TELANGANA SDL (MD 23/03/2034)	1.21%
7.60% Karnataka SDL (MD 04/01/2033)	1.20%
Others	0.86%
Money Market, Deposits & Other	7.86%
Total	100.00%

# **Fund Details**

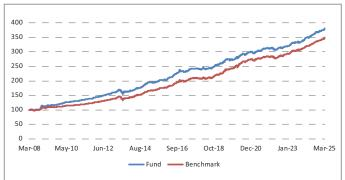
Description	
SFIN Number	ULGF00426/03/08GRDEBTFUND116
Launch Date	26-Mar-08
Face Value	10
Risk Profile	Low
Benchmark	CRISIL Composite Bond Fund Index
Fund Manager Name	Lakshman Chettiar
Number of funds managed by fund manager:	
Equity	-
Debt	10
Hybrid	12
NAV as on 31-March-2025	38.2518
AUM (Rs. Cr)*	65.16
Equity (Rs. Cr)	-
Debt (Rs. Cr)	66.52
Net current asset (Rs. Cr)	-1.36

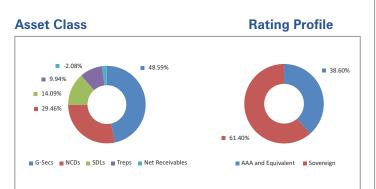
\*AUM is excluding the last day unitisation.

#### **Quantitative Indicators**

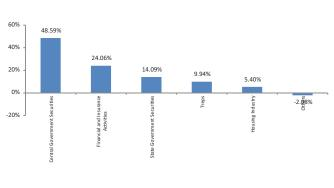
Modified Duration in Years	5.88	
Average Maturity in Years	12.08	
Yield to Maturity in %	6.84	

# Growth of Rs. 100





# **Top 10 Sectors**



Note : 'Financial & insurance activities' sector includes exposure to 'Fixed Deposits' & 'Certificate of Deposits'.

Period	1 Month	6 Months	1 Year	2 Years	3 Years	4 Years	5 Years	7 Years	10 Years	Inception
Fund	1.90%	3.71%	8.79%	8.56%	6.75%	6.32%	6.22%	6.60%	6.90%	8.20%
Benchmark	1.62%	3.88%	8.79%	8.51%	6.92%	6.30%	6.58%	7.44%	7.64%	7.63%

# **Group Debt Fund-II**

# **Fund Objective**

To provide stable returns through investment in various fixed income securities.

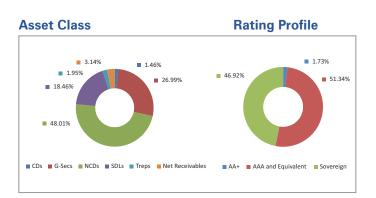
# Portfolio Allocation

	Stated (%)	Actual (%)
Debt and Debt related securities incl. FD	40 - 100	93.46
Money Market instrument	0 - 60	3.40
Net Current Assets*		3.14
Total		100.00

"Net current asset represents net of receivables and payables for investments held.

# Portfolio

Company/Issuer	Exposure (%)
Corporate Bond	48.01%
7.20% National Housing Bank NCD (U) (MD 03/10/2031)	7.75%
7.57% LIC Housing Finance Ltd. Tr. 447 (S) (MD 18/10/2029)	5.23%
7.64% NABARD NCD Series 25B (U)(MD 06/12/2029)	3.99%
7.49% SIDBI NCD SERIES VIII(U) (MD 11/06/2029)	3.13%
7.68% NABARD NCD Series 24F (U)(MD 30/04/2029)	2.94%
8% HDFC Bank (S) Series AA-006 (MD 27/07/2032)	2.70%
7.99% LIC Housing Finance Ltd NCD (S)(MD 12/07/2029)	2.65%
7.65% HDB Financial Services Ltd.NCD(S)(MD 10/09/2027)	2.60%
7.34% SIDBI NCD Series III (U) (MD 26/02/2029)	2.59%
7.80% HDFC Bank LTD (U) Series US-002 (MD 03/05/2033)	2.41%
Others	12.00%
Sovereign	45.45%
7.02% GOI (MD 18/06/2031)	9.00%
7.02% Gujarat SDL (MD 26/03/2033)	6.45%
6.54% GOI (MD 17/01/2032)	5.16%
7.22% Karnataka SDL (MD 05/09/2032)	3.76%
7.04% GOI (MD 03/06/2029)	3.69%
7.09% GOI (MD 05/08/2054)	3.37%
7.34% GOI (MD 22/04/2064)	2.93%
7.32% GOI (MD 13/11/2030)	2.68%
7.12% Maharastra SDL (MD 05/02/2036)	2.61%
7.11% Maharastra SDL (MD 25/09/2036)	2.61%
Others	3.18%
Money Market, Deposits & Other	6.54%
Total	100.00%



# **Fund Details**

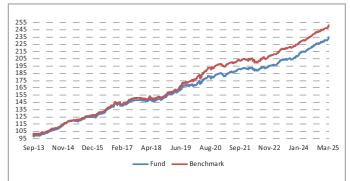
Description	
SFIN Number	ULGF01924/06/13GRDEBTFU02116
Launch Date	13-Sep-13
Face Value	10
Risk Profile	Low
Benchmark	CRISIL Composite Bond Fund Index
Fund Manager Name	Lakshman Chettiar
Number of funds managed by fund manager:	
Equity	
Debt	10
Hybrid	12
NAV as on 31-March-2025	23.4684
AUM (Rs. Cr)*	968.90
Equity (Rs. Cr)	
Debt (Rs. Cr)	938.49
Net current asset (Rs. Cr)	30.42

\*AUM is excluding the last day unitisation.

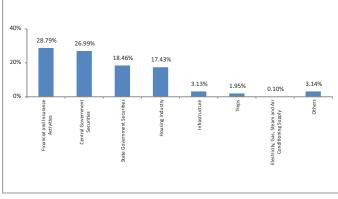
#### **Quantitative Indicators**

Modified Duration in Years	5.00	
Average Maturity in Years	7.61	
Yield to Maturity in %	6.97	

# Growth of Rs. 100



# **Top 10 Sectors**



Note : 'Financial & insurance activities' sector includes exposure to 'Fixed Deposits' & 'Certificate of Deposits'.

#### Performance

Period	1 Month	6 Months	1 Year	2 Years	3 Years	4 Years	5 Years	7 Years	10 Years	Inception
Fund	1.80%	3.73%	8.84%	8.64%	6.80%	6.34%	6.19%	6.68%	6.92%	7.66%
Benchmark	1.62%	3.88%	8.79%	8.51%	6.92%	6.30%	6.58%	7.44%	7.64%	8.30%

# **Group Debt Fund-III**

#### **Fund Objective**

To provide stable returns through investment in various fixed income securities.

# **Portfolio Allocation**

	Stated (%)	Actual (%)
Debt and debt related securities incl. Fixed deposits	60 - 100	85.93
Money market instruments, Cash, Mutual funds	0 - 40	13.14
Net Current Assets*		0.93
Total		100.00

"Net current asset represents net of receivables and payables for investments held.

#### **Portfolio**

Company/Issuer	Exposure (%)
Corporate Bond	33.88%
7.83% LICHF Ltd. NCD (S)(MD 25/09/2026) (P 26/11/2020)	6.93%
7.29% National Housing Bank NCD (U) (MD 04/07/2031)	6.93%
7.80% HDFC Bank LTD (U) Series US-002 (MD 03/05/2033)	6.27%
7.35% EXIM Bank NCD (U) Series AA02 (MD 27/07/2028)	4.32%
7.49% SIDBI NCD SERIES VIII(U) (MD 11/06/2029)	1.74%
7.20% Larsen & Toubro Ltd. NCD (U) (MD 22/01/2035)	1.73%
7.69% LIC Housing Finance Ltd NCD Tr.437(S)(MD 06/02/2034)	1.34%
8.05% HDFC Bank LTD (S) Series W-003 (MD 22/10/2029)	0.89%
7.83% SIDBI NCD (MD 24/11/2028)	0.88%
7.29% HUDCO Bond NCD Series E 2024 (U)(MD 12/02/2035)	0.87%
Others	2.00%
Sovereign	52.05%
7.34% GOI (MD 22/04/2064)	18.62%
6.79% GOI (MD 30/12/2031)	7.00%
6.75% GOI (MD 23/12/2029)	6.10%
7.11% Maharastra SDL (MD 25/09/2036)	4.36%
7.02% GOI (MD 18/06/2031)	3.09%
7.13% Maharashtra SDL (MD 05/02/2037)	3.06%
7.32% GOI (MD 13/11/2030)	2.68%
7.25% GOI (MD 12/06/2063)	1.75%
7.12% Maharastra SDL (MD 05/02/2036)	1.75%
7.10% Maharashtra SDL (MD 04/08/2036)	1.31%
Others	2.34%
Money Market, Deposits & Other	14.07%
Total	100.00%

#### **Asset Class**



# **Fund Details**

Description	
SFIN Number	ULGF02202/03/15GRDEBTFU03116
Launch Date	29-Sep-16
Face Value	10
Risk Profile	Low
Benchmark	CRISIL Composite Bond Index
Fund Manager Name	Lakshman Chettiar
Number of funds managed by fund manager:	
Equity	-
Debt	10
Hybrid	12
NAV as on 31-March-2025	16.8270
AUM (Rs. Cr)*	116.11
Equity (Rs. Cr)	-
Debt (Rs. Cr)	115.03
Net current asset (Rs. Cr)	1.08

\*AUM is excluding the last day unitisation.

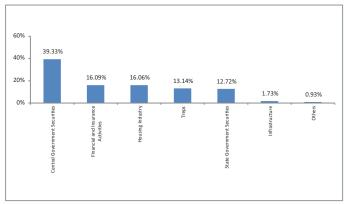
#### **Quantitative Indicators**

Modified Duration in Years	5.85	
Average Maturity in Years	12.35	
Yield to Maturity in %	6.89	

# Growth of Rs. 100



# **Top 10 Sectors**



Note : 'Financial & insurance activities' sector includes exposure to 'Fixed Deposits' & 'Certificate of Deposits'.

# Performance

CHOIManee										
Period	1 Month	6 Months	1 Year	2 Years	3 Years	4 Years	5 Years	7 Years	10 Years	Inception
Fund	1.91%	3.62%	8.65%	8.43%	6.67%	6.23%	6.17%	6.42%	-	6.31%
Benchmark	1.62%	3.88%	8.79%	8.51%	6.92%	6.30%	6.58%	7.44%	-	7.15%

# **Group Liquid Fund-II**

# **Fund Objective**

To provide stable returns through investment in various fixed deposits, money market Instruments and short term debt instruments.

# **Portfolio Allocation**

	Stated (%)	Actual (%)
Debt and Debt related securities incl. FD Cash, Mutual Funds	0 - 60	-
Money Market instrument	40 - 100	120.31
Net Current Assets*		-20.31
Total		100.00

\*Net current asset represents net of receivables and payables for investments held

# Portfolio

Company/Issuer	Exposure (%)
Money Market, Deposits & Other	100.00%
Total	100.00%

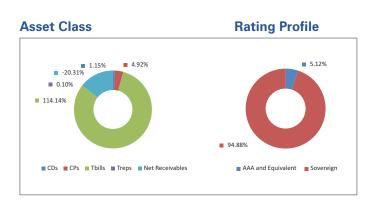
# **Fund Details**

Description	
SFIN Number	ULGF02124/06/13GRLIQUFU02116
Launch Date	13-Sep-13
Face Value	10
Risk Profile	Very Low
Benchmark	CRISIL Liquid Fund Index
Fund Manager Name	Ameya Deshpande
Number of funds managed by fund manager:	
Equity	-
Debt	8
Hybrid	1
NAV as on 31-March-2025	15.7145
AUM (Rs. Cr)*	20.48
Equity (Rs. Cr)	-
Debt (Rs. Cr)	24.64
Net current asset (Rs. Cr)	-4.16

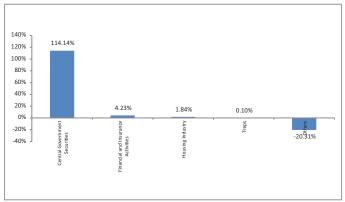
\*AUM is excluding the last day unitisation.

### **Quantitative Indicators**

Modified Duration in Years	0.40
Average Maturity in Years	0.41
Yield to Maturity in %	6.35



# **Top 10 Sectors**



Note : 'Financial & insurance activities' sector includes exposure to 'Fixed Deposits' & 'Certificate of Deposits'.

#### Performance

l chionnanoc										
Period	1 Month	6 Months	1 Year	2 Years	3 Years	4 Years	5 Years	7 Years	10 Years	Inception
Fund	0.50%	2.99%	6.24%	6.44%	5.96%	5.13%	4.67%	2.39%	3.78%	3.99%
Benchmark	0.61%	3.53%	7.26%	7.27%	6.79%	6.01%	5.62%	6.01%	6.40%	6.81%

Returns less than or equal to 1 year are absolute. Returns greater than 1 year are compounded annualised growth rate (CAGR), Past performance is not indicative of future performance

### BEWARE OF SPURIOUS PHONE CALLS AND FICTITIOUS / FRADULENT OFFERS -

IRDAI is not involved in activities like selling insurance policies, announcing bonus or investment of premiums. Public receiving such phone calls are requested to lodge a police complaint.

Bajaj Allianz Life Insurance Co. Ltd. Regd. Office Address: Bajaj Allianz House, Airport Road, Yerawada, Pune – 411006. Reg.No.: 116. CIN : U66010PN2001PLC015959, Mail us : customercare@bajajallianz.co.in, Call on : Toll free no. 1800 209 7272/ Fax No: 02066026789. The Logo of Bajaj Allianz Life Insurance Co. Ltd. is provided on the basis of license given by Bajaj Finserv Ltd. to use its "Bajaj" Logo and Allianz SE to use its "Allianz" logo.

Past performance is not indicative of future performance.